# **AIR 55**



The AIR-55 represents exceptional value for money with the product design and styling carried over from the higher power AIR-90, and with the robustness and reliability assured backed up by our comprehensive 5-year warranty.

Emitting 6,800 raw lumen, and with 1 lux delivered to 400m, the AIR-55 is a very capable LED light bar at a competitive price point. Furthermore the light distribution has been carefully engineered with the vertical and horizontal spread optimised for road use including from higher vehicle mounting positions. The high beam performance of the light sits within the UNECE Reg 149 parameters for a road-legal driving light.



## **BEAM DISTRIBUTION** (HORIZONTAL: 34° / VERTICAL: 13°)



**BEAM PATTERN (BOOST MODE)** 




WWW.LAZERLAMPS.COM



### **KEY FEATURES**

- Patent-pending injection moulded monocoque lens with texture effect to the underside.
- White or amber position light guides.
- Adoption of the latest high-efficiency premium-bin LEDs.
- Ultra-reflective vacuum-metallised optics deliver optimised beam pattern for everyday on-road use, including at higher mounting positions above the road.
- ECE approved for on-road high beam and position/side light function (white only).
- Includes versatile 'Centre Mount' mounting system facilitates low lamp positioning relative to the mounting point (Side mounting also available - sold seperately).
- CAE optimised heatsink offers improved thermal dynamics.
- Anodised pre-treatment and Automotive grade powder top-coat for ultimate corrosion and chemical protection.
- Electronic thermal management.
- 'Unbreakable' and hardcoated polycarbonate lens with lifetime guarantee.
- IP68 watertight.
- 5-year warranty.
- Vehicle wiring kits available.
- Designed & manufactured in Britain.



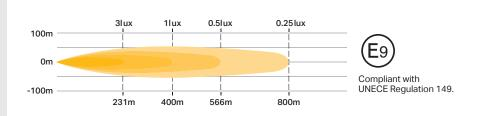
#### SPECIFICATIONS | BOOST MODE WEIGHT 1.65 KG **VOLTAGE RANGE** 10V-32V **RAW LUMENS** 6.800 **TOTAL DRIVER 'FOV' FLUX** 4,488 **COLOUR TEMPERATURE** 5000K **POWER CONSUMPTION** 55 WATTS PEAK CURRENT DRAW 5.5 AMPS **CURRENT DRAW (14.4V) 3.8 AMPS 3-PIN SUPERSEAL** CONNECTOR (+25CM CABLE)

#### CERTIFICATION

| HIGH BEAM                   | ECE REG 149 (REF 40) |
|-----------------------------|----------------------|
| POSITION LIGHT (WHITE ONLY) | ECE REG 148          |
| EMC CERTIFICATION           | ECE REG 10           |
| IP RATING                   | IP68                 |



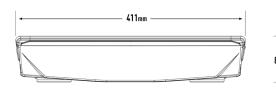
SCAN THE QR CODE To download The ECE Certificates.

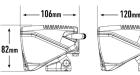


#### **DIMENSION DIAGRAMS**

**PHOTOMETRIC DIAGRAM** 

#### CENTRE MOUNT KIT (INCLUDED WITH LAMPS)





#### SIDE MOUNT KIT (SOLD SEPERATELY)

